

CLERK OF CIRCUIT COURT
CLERK OF COUNTY COURT
COUNTY AUDITOR
COUNTY RECORDER
CLERK TO THE BOARD OF COUNTY COMMISSIONERS

590 S COMMERCE AVE SEBRING FL 33870-3867 PHONE (863) 402-6565 FAX (863) 402-6768

MEMORANDUM

Date: **14-Dec-20**

To: **Commissioners**

From: Heather Woods, MS, CIA, CRMA, CISA

Director of Compliance and Internal Audit

Re: CARES Program – Clerk of Courts Update

The Highlands County Clerk of Courts Compliance and Internal Audit Department is focused on ensuring each CARES Grant Program approved case is reviewed efficiently, concerns are communicated to the BOCC, cases are accurate and complete and are then recommended for payment. A component of this process is ongoing monitoring of several key performance indicators (KPIs). These KPIs ensure effective and efficient tracking and management of the Clerk of Courts CARES Grant Program review and payment process. We are providing these KPIs and the attached charts to give up-to-date information regarding the Clerk of Courts ongoing role in the CARES Grant Program.

Clerk of Courts CARES Grant Program KPIs – End of Day 12-09-2020 – Phase I

	Total Applications in the BOCC Review Process	Total BOCC Approved Cases	Total Cases Reviewed by Audit	Cases Pending Audit Review
Individual	1,545*	1,635*	1,635*	0
Business	648*	672*	672*	0
Community	11	11	11	0

*Business and individual figures for "Total BOCC Approved Cases" and "Total Cases Reviewed by Audit" are greater than "Total Applications in the BOCC Review Process" due to case status changes. There are cases that were approved by BOCC staff then the approved case status was removed and later changed back to approved or may later be denied/closed. This results in these cases being approved by the BOCC staff and reviewed by Audit twice or denied/closed cases being included in the approved and reviewed count

	Checks Issued	Checks Pending for 12/11/2020	% of Total BOCC Approved Cases Paid/Approved for Payment	% of Reviewed Cases w/Concerns Sent to BOCC	% of Outstanding Reviewed Cases w/Concerns Sent to BOCC
Individual	1,528	1	93.5%	11.5%	0.2%
Business	641	3	95.8%	22.0%	0.0%
Community	11	0	100.0%	0.0%	0.0%



Clerk of Courts CARES Grant Program KPIs - End of Day 12-09-2020 - Phase II

	Total Applications in the BOCC Review Process	Total BOCC Approved Cases	Total Cases Reviewed by Audit	Cases Pending Audit Review
Individual	497	459	459	0
Business	118	122	122	0
Community	2	2	2	0

				% of Reviewed	
		Checks	0/ (T - 10000 A 10	Cases	% of Outstanding
		Pending for	% of Total BOCC Approved Cases	w/Concerns Sent	Reviewed Cases
	Checks Issued	12/11/2020	Paid/Approved for Payment	to BOCC	w/Concerns Sent to BOCC
Individual	234	152	84.1%	20.3%	10.0%
Business	103	12	94.3%	18.9%	3.3%
Community	1	0	50.0%	50.0%	50.0%

Clerk of Courts CARES Grant Program KPIs - End of Day 12-09-2020 - Phase III

	Total Applications in the	Total BOCC	Total Cases Reviewed by	
	BOCC Review Process	Approved Cases	Audit	Cases Pending Audit Review
Individual	362	7	7	0
Business	65	0	0	0

	Checks Issued	Checks Pending for 12/11/2020	% of Total BOCC Approved Cases Paid/Approved for Payment	% of Reviewed Cases w/Concerns Sent to BOCC	% of Outstanding Reviewed Cases w/Concerns Sent to BOCC
Individual	0	7	100.0%	0.0%	0.0%
Business	0	0	0.0%	0.0%	0.0%

KPI Notes:

Total Applications in the BOCC Review Process: This includes applications that are in first review, second review, final review or approved by the BOCC staff.

Total BOCC Approved Cases: These are cases which have been approved by the BOCC and are the population of cases the Clerk's Internal Audit Department is reviewing and recommending for payment, or already paid.

% of Reviewed Cases w/Concerns Sent to BOCC: These are all cases that had a concern identified and were sent back to the BOCC point of contact for research and/or correction.

% of Outstanding Reviewed Cases w/Concerns Sent to BOCC: These are cases that had a concern identified and were sent back to the BOCC point of contact for research and/or correction and are still pending feedback from the BOCC staff.



A few additional items of note:

The prior weeks check totals and the current week's pending check totals are noted below.

<u> </u>	<u>ase i</u>							
0	Business:	prior:	\$1,	883,500	current: \$	11,000	total: \$1	1,894,500
0	Individual:	prior:	\$2,	305,500	current: \$	1,500	total: \$2	2,307,000
0	Community:	prior:	\$	163,350	current: \$	0	total: \$	163,350
						total	paid: \$4	4,364,850
<u>Ph</u>	ase II							
0	Business:	prior:	\$ 2	44,000	current: \$	32,000	total: \$	276,000
0	Individual:	prior:	\$3	51,000	current: \$	228,000	total: \$	579,000
0	Community:	prior:	\$	2,500	current: \$	0	total: \$	2,500
	•	•				total	paid: \$	857,500
							•	
<u>Ph</u>	ase III							
0	Business:	prior:	\$	0	current: \$	0	total: \$	0
0	Individual:	prior:	\$	10,500	current: \$	0	total: <u>\$</u>	10,500
						total	paid: \$	10,500

Grand total paid: \$5,232,850

- As of end-of-business on December 9, 2020, the Clerk of Courts Internal Audit
 Department has reviewed all BOCC approved individual applications in Phase I, Phase
 II, and Phase III and business applications in Phase I and Phase II.
- The Clerk of Courts continues to use additional reviewers in the Clerk's Internal Audit Department to assist in the efficient and effective review of approved cases.
- Phase II & III charts are not included due limited data.
- The Clerk of Courts Internal Audit Department has begun the process of retrieving BOCC approved self-certification case to validate and recommend cases for payment.
- The Clerk of Courts IT Department is in the process of testing and preparing the selfcertification grants electronic interface (for the financial system) which enables checks to be printed for these cases.

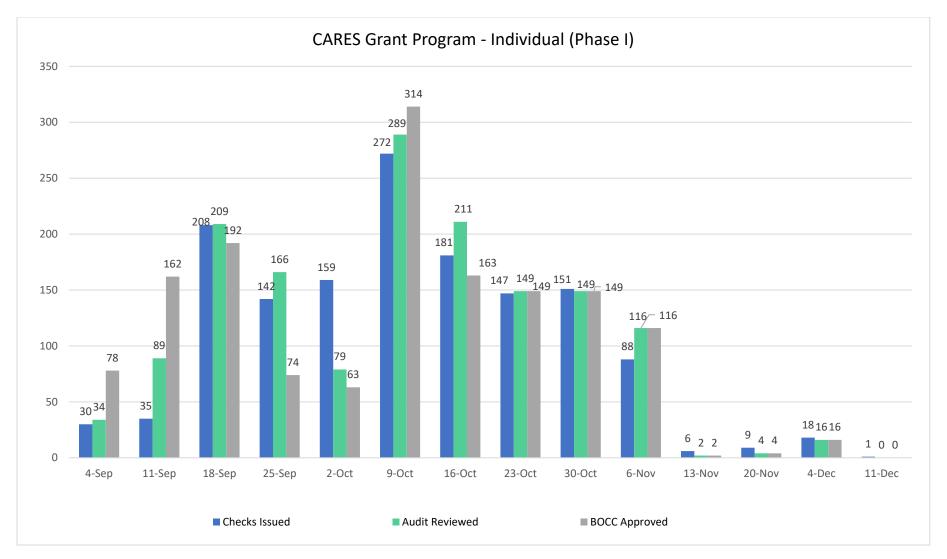
If there are any questions or concerns please feel free to contact our office.

Thank you.

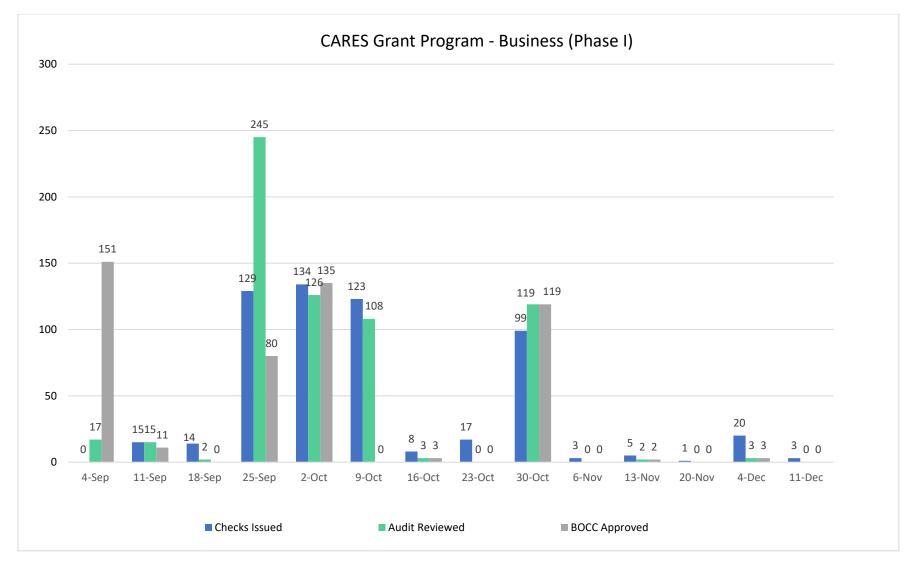
w/attachments

cc: Randy Vosburg, County Administrator
Laurie Hurner, Assistant County Administrator
Jerome Kaszubowski, Clerk of Courts
Latosha Reiss, Emergency Management Manager

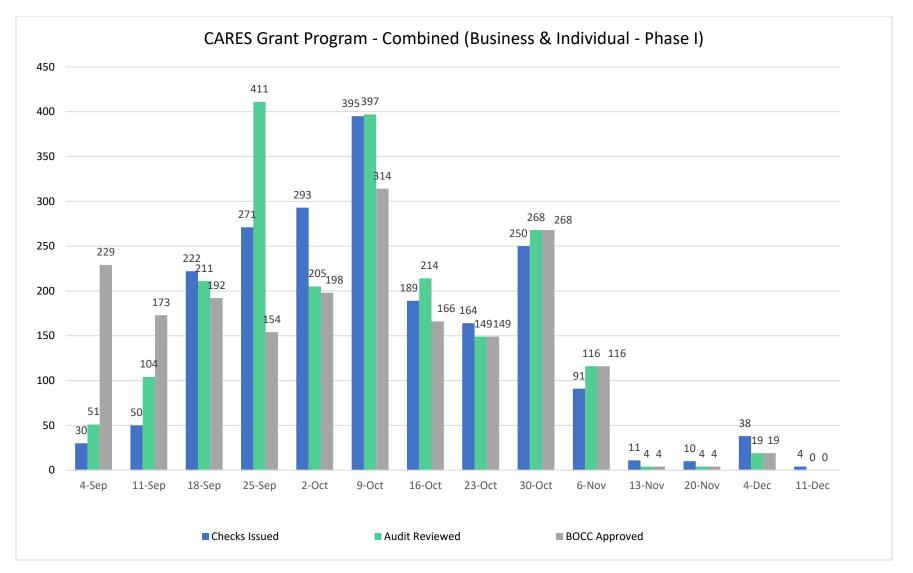




Data shown is the activity for individual grants, for the past three months, of the BOCC CARES Grant Program. The week of September 18th has higher volume due to a shift in the check issuing process. This week contained an additional three business days. The week of October 9th has higher volume due to increased efficiency of newly added staff.



Data shown is the activity for business grants, for the past three months, of the BOCC CARES Grant Program. The activity for the weeks of September 11th & 18th were effected by concerns related to taxpayer identification numbers which impacted the review process.



Data shown is for both individual and business grants, for the past three months, of the BOCC CARES Grant Program. This chart does not include Community Programs grants.